



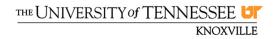


The ERC Program and Wide Area Control for the Future **Power Grid**

NSF JST DFG RCN Workshop – Washington DC

Kevin Tomsovic University of Tennessee CURENT Center Director

tomsovic@utk.edu









NSF Engineering Research Centers

- Created in 1984. Sought to bring industry and universities together to address US economic competitiveness.
- Funded to date: 61 with 20 still active.
- Broadly breakdown into:
 - Manufacturing
 - Biotechnology and healthcare
 - Energy, sustainability and infrastructure
 - Microelectronics, sensing and IT
- Estimated economic impact 10s of billions USD.



NSF Engineering Research Centers

- Program of focused research on an engineering problem. Among most significant investments NSF engineering makes in an area with support up to 10 years.
- Program elements include:
 - Outreach (K-12 education)
 - Research experience for undergraduates
 - Entrepreneurship training
 - Industry program
 - Systems engineering approach
 - International collaboration

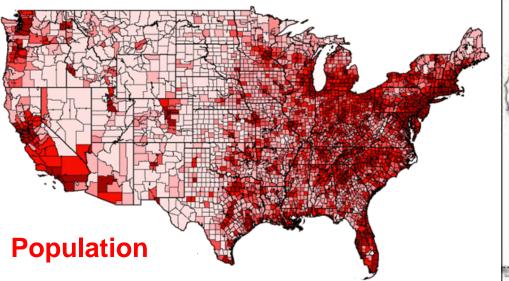


CURENT – NSF/DOE ERC

- One of only two ERCs funded jointly by NSF and DOE.
 Core budget: ~\$4M/year for 5-10 years but highly leveraged to be able to fully support programs.
- CURENT devoted to wide area controls and one of only two in power systems (FREEDM at NCSU).
- Partnership across four universities in the US and other international partner schools. Many opportunities for collaboration.
- Presently have 26 industry members.
- Center began Aug. 15th 2011.



US Wind and Solar Resources

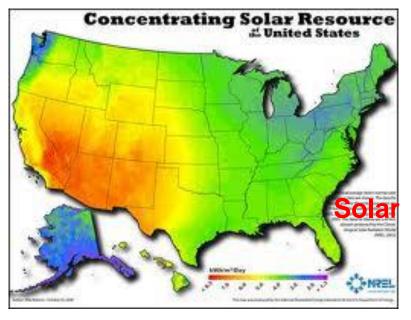


Wind Resource (50m) d'United States d'

Best wind and solar sources are far from load centers.

Transmission networks must play a central role in integration.

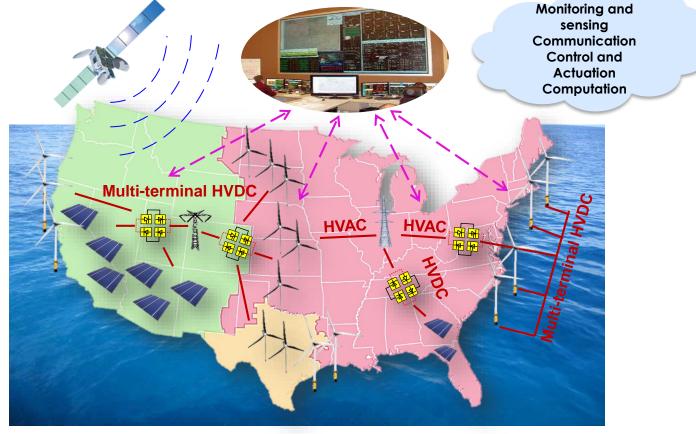




http://www.eia.doe.gov/cneaf/solar.renewables/ilands/fig12.html

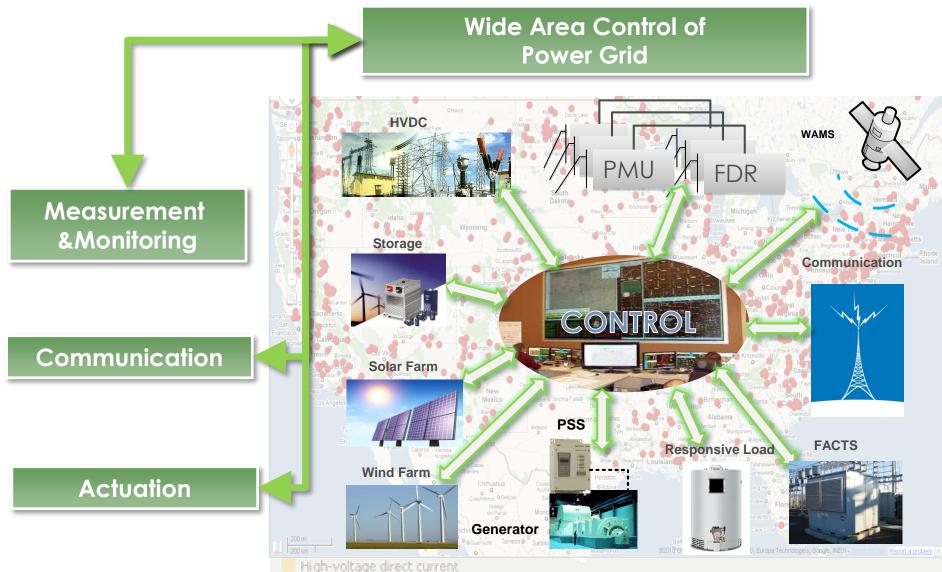
CURENT Vision

- A nation-wide transmission grid that is fully monitored and dynamically controlled for high efficiency, high reliability, low cost, better accommodation of renewable sources, full utilization of storage, and responsive load.
- A new generation of electric power and energy systems engineering leaders with a global perspective coming from diverse backgrounds.





What is CURENT?





Example Value of Improved Controls

Northwest Pacific Intertie

- Two 500kV AC lines and +/- 400kV DC line
 - Designed for transfer of 2000 MW AC and 1440 MW DC
 - Actual capacity was 1300 MW AC due to instability caused by AVRs
 - Power system stabilizers allowed increase to 1800 MW AC
 - Dynamic brake added at Chief Joe allowed up to 2500 MW AC
- Transmission upgrade third AC line and DC upgrades
 - AC capacity today about 4800 MW (primarily voltage)
 - DC capacity today about 3000 MW
- ➔ 1990s work by DOE and BPA on WAMS and WACS a direct result of this type of need for improved controls.



Today's Controls Some wide area and some fast but not both **Ultra-wide** Area HVDC Wide Area **Balancing** Unit Economic Commitment **Authority** Dispatch RAS AGC Region **Schemes** SVC LTC **Substation** Fixed Comp. PSS Device **Protection** Device AVR UFLS

Hour

Minute

Cycle

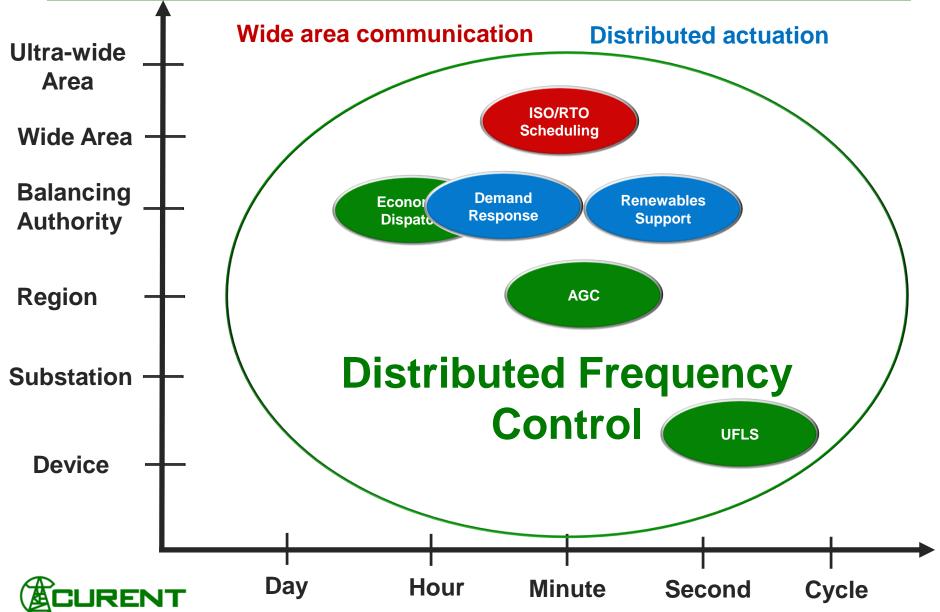
Second

Day

RENT

Frequency Control

Wide area with distributed actuation



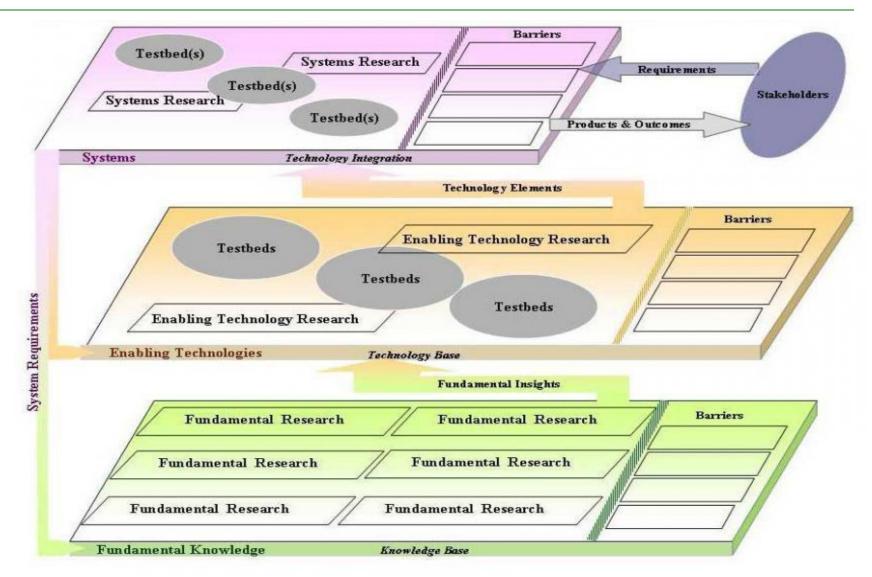
Major Research Questions

Future Control Architecture

- Information flow
 - What information is needed where?
 - How much latency can be tolerated?
 - Trade-off more information leads to better decisions but slower response
- Control architecture
 - Do all devices contribute to control?
 - For which phenomena do devices contribute (some fast and some slow)?
 - How much contribution is needed to ensure performance?
 - Trade-off more devices contributing properly expands viable operating region but requires greater sophistication
- Economics and optimization
 - Contributions from certain devices are more cost effective
 - Trade-off greater optimization leads to lower cost but requires more voluntary sharing of information and more susceptible to market manipulation
- → Design needs to be a series of trade-offs between communication needs, device sophistication, resiliency, speed of response, economic performance and device reliability vs. system reliability.

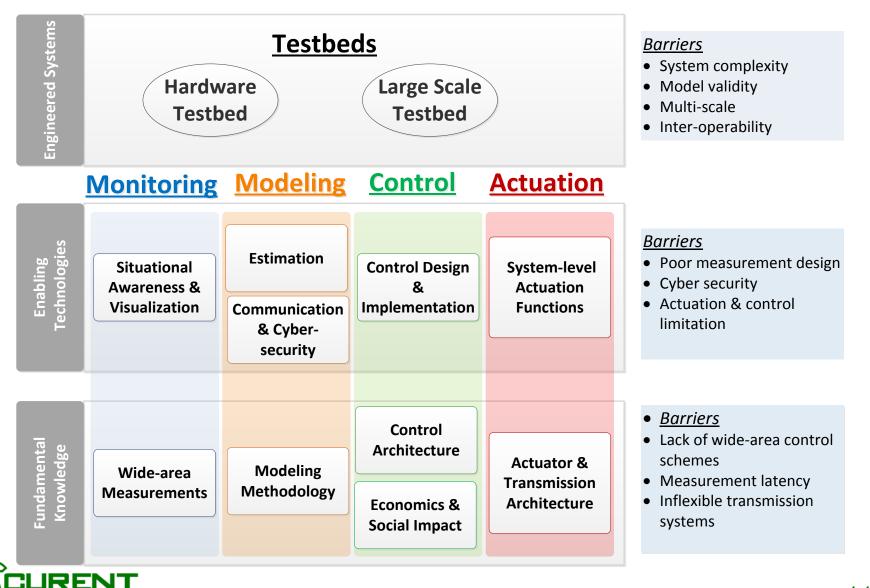


Three-plane Diagram





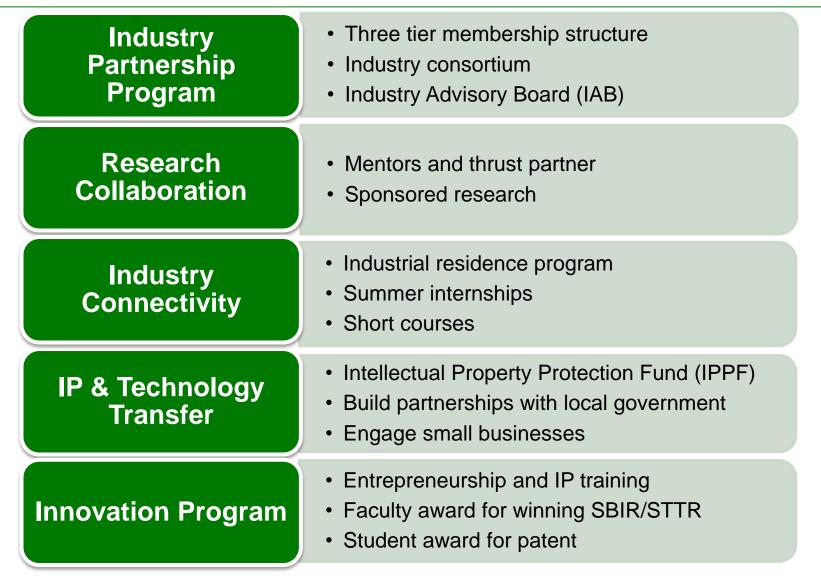
Three-plane Diagram



Three Generations of Engineered Systems

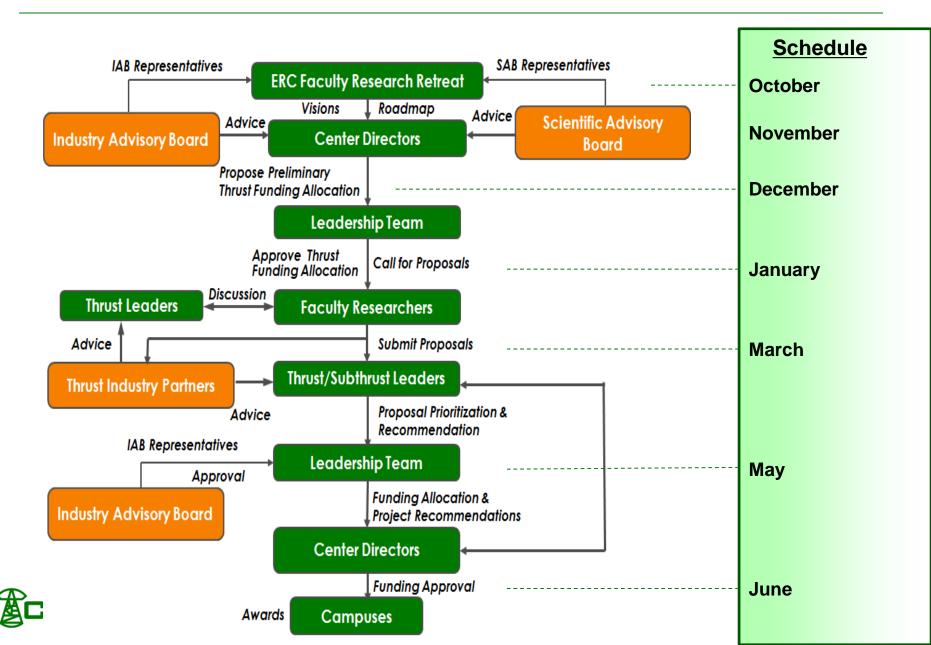
Year 1~3	Year 4~6	Year 7~10
Generation I	Generation II	Generation III
Regional grid models with > 20% penetration of renewables and HVDC connections.	Reduced North American system model with > 50% penetration of renewables and HVDC connections.	Positive sequence model of North American system with >50% renewables and HVDC connections.
Model development for primary and secondary frequency and voltage controls in regional grids.	Extension of frequency and voltage control models to North American grid for damping control and transient stability control.	Fully integrated system model of real time communication, coordinated control, actuators, monitoring and load response.
Scaled down system models suitable for testing in RTDS and HTB.	Communication system modeling including cyber attacks.	Scalability of cyber security approaches and resilience to coordinated attacks.
Scenario development to include diverse system operating conditions.	Scenario development for North American grid.	Detailed scenarios for contingencies.

Industry Collaboration and Innovation

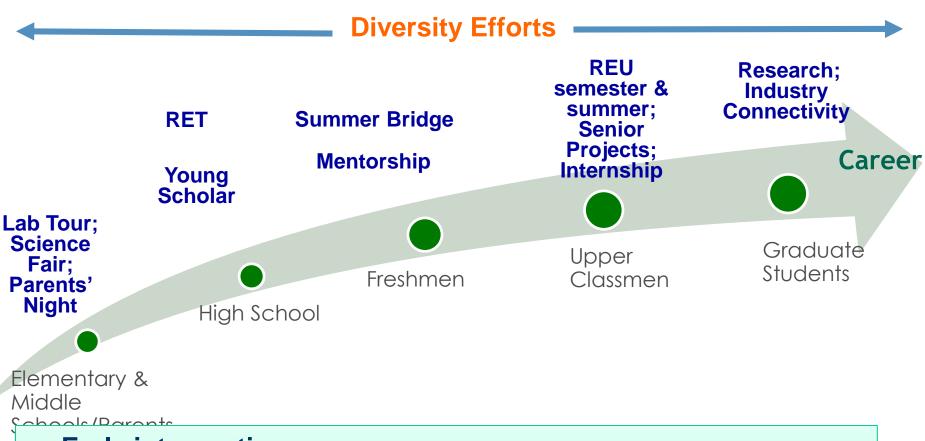




Proposal Development



Education Program Pipeline



16

- Early intervention
- Operates at all levels (diversity)
- Tailored research opportunity
- Sustained involvement
- Model-based assessment & research

International Research Collaboration Opportunities

- Incorporate projects into strategic research plan
- Use of testbeds
- Education exchanges students and researchers
- Unique aspects of different systems across countries can more fully test new control architectures, e.g.,
 - Japan
 - Multiple frequency system
 - Highly dense urban distribution systems
 - Germany
 - High levels of wind and solar
 - Tight integration with larger continental system
 - Norway
 - High levels of hydro
 - Longitudinal system

